



ENVIRONMENTAL PRODUCT DECLARATION

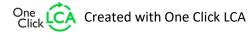
IN ACCORDANCE WITH EN 15804+A2 & ISO 14025 / ISO 21930

Kiilto Combi and Kiilto NoWo Kiilto Oy



EPD HUB, HUB-0226

Publishing date 23 December 2022, last updated date 23 December 2022, valid until 23 December 2027







GENERAL INFORMATION

MANUFACTURER

Manufacturer	Kiilto Oy
Address	Tampereentie 408, 33880 Lempäälä
Contact details	productsafety@kiilto.com
Website	www.kiilto.com

EPD STANDARDS, SCOPE AND VERIFICATION

Program operator	EPD Hub, hub@epdhub.com
Reference standard	EN 15804+A2:2019 and ISO 14025
PCR	EPD Hub Core PCR version 1.0, 1 Feb 2022
Sector	Construction product
Category of EPD	Third party verified EPD
Scope of the EPD	Cradle to gate with modules A4, C1-C4, D
EPD author	Jaana Tikkanen, Kiilto Oy
EPD verification	Independent verification of this EPD and data, according to ISO 14025: ☐ Internal certification ☑ External verification
EPD verifier	E.A as an authorized verifier acting for EPD Hub Limited

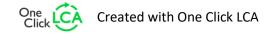
The manufacturer has the sole ownership, liability, and responsibility for the EPD. EPDs within the same product category but from different programs may not be comparable. EPDs of construction products may not be comparable if they do not comply with EN 15804 and if they are not compared in a building context.

PRODUCT

Product name	Kiilto Combi and Kiilto NoWo
Product reference	T1024 and T3028
Place of production	Finland
Period for data	2021
Averaging in EPD	Average EPD of T1024 and T3028
Variation in GWP-fossil for A1-A3	0 %
Period for data Averaging in EPD	2021 Average EPD of T1024 and T302

ENVIRONMENTAL DATA SUMMARY

Declared unit	1 kg of averaged adhesive
Declared unit mass	1 kg
GWP-fossil, A1-A3 (kgCO2e)	0.771
GWP-total, A1-A3 (kgCO2e)	0.861
Secondary material, inputs (%)	0.151
Secondary material, outputs (%)	0.0
Total energy use, A1-A3 (kWh)	4.57
Total water use, A1-A3 (m3e)	4.76







PRODUCT AND MANUFACTURER

ABOUT THE MANUFACTURER

Kiilto is a growing, family-owned company, with over a hundred-year history and a vision looking ahead to 2080. We develop, produce and sell chemical industry solutions in four business areas: construction, industrial adhesives and fireproofing, professional hygiene and consumer goods. Please find more info at www.kiilto.com.

PRODUCT DESCRIPTION

Kiilto Combi is a multi-purpose wall adhesive for paper and dimensionally stable non-woven wallpapers as well as paintable wallpapers in dry areas. M1-certificate. Wallpaper glued with Kiilto Combi can be removed later with Kiilto Easy Remover.

Kiilto NoWo is a special adhesive for hanging non-woven wallpapers on absorbent or painted substrates. M1-certificate. Wallpaper glued with Kiilto NoWo can be removed later with Kiilto Easy Remover wallpaper stripper.

Further information can be found at www.kiilto.com.

PRODUCT RAW MATERIAL MAIN COMPOSITION

Raw material category	Amount, mass- %	Material origin
Minerals	80-90	EU
Fossil materials	1-10	EU/Asia

Bio-based materials 1-10 EU

BIOGENIC CARBON CONTENT

Product's biogenic carbon content at the factory gate

Biogenic carbon content in product, kg C -

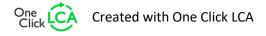
Biogenic carbon content in packaging, kg C

FUNCTIONAL UNIT AND SERVICE LIFE

Declared unit	1 kg of averaged adhesive
Mass per declared unit	1 kg

SUBSTANCES, REACH - VERY HIGH CONCERN

The product does not contain any REACH SVHC substances in amounts greater than 0,1 % (1000 ppm).







PRODUCT LIFE-CYCLE

SYSTEM BOUNDARY

This EPD covers the life-cycle modules listed in the following table.

Product Assembly stage stage							U	Jse stag	En	d of I	ife sta	age	s	ond yster unda	n			
A1	A2	А3	A4	A5	B1	B2	В3	B4	B5	В6	В7	C1	C2	С3	C4		D	
x	x	x	х	MND	MND	MND MND MND MND MND MND X									x	x		
Raw materials	Transport	Manufacturing	Transport	Assembly	Use	Maintenance	Repair	Replacement	Refurbishment	Operational energy use	Operational water use	Deconstr./demol.	Transport	Waste processing	Disposal	Reuse	Recovery	Recycling

Modules not declared = MND. Modules not relevant = MNR.

MANUFACTURING AND PACKAGING (A1-A3)

The environmental impacts considered for the product stage cover the manufacturing of raw materials used in the production as well as packaging materials and other ancillary materials. Also, fuels used by machines, and handling of waste formed in the production processes at the manufacturing facilities are included in this stage. The study also considers the material losses occurring during the manufacturing processes as well as losses during electricity transmission.

The production of the adhesive product consists of four steps: raw material manufacturing, raw material transportation to Kiilto, mixing, packaging. During the mixing raw materials are mixed together. Then the product is packed in polypropylene (PP) can. The capacity of the can is 5 kg. The most manufactured package size has been considered in this study. Other package sizes have been considered negligible due their minor existence. After packaging the product is ready for the delivery to customer.

Eventually, the product is moved out and transported to the customer in the package.

TRANSPORT AND INSTALLATION (A4-A5)

Transportation impacts occurred from final products delivery to construction site (A4) cover fuel direct exhaust emissions, environmental impacts of fuel production, as well as related infrastructure emissions.

The transportation distance is defined according to average distance. Average distance of transportation from production plant to customer site is assumed as 300 km and the transportation method is assumed to be lorry. Vehicle capacity utilization volume factor is assumed to be 100 % which means full load. In reality, it may vary but as role of transportation emissions in total results is small, the variety in load is assumed to be negligible. Empty returns are not taken into account as it is assumed that return trip is used by the transportation company to serve the needs of other clients. Transportation does not cause losses as product are packaged properly. Also, volume capacity utilization factor is assumed to be 100 % for the nested packaged products.

PRODUCT USE AND MAINTENANCE (B1-B7)

Product use and maintenance is considered negligible due to their minor existence.

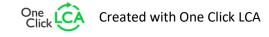
Air, soil, and water impacts during the use phase have not been studied.





PRODUCT END OF LIFE (C1-C4, D)

At the end-of-life, in the demolition phase 100% of the waste is assumed to be collected as separate construction waste. The consumption of energy and natural resources is negligible for disassembling of the end-of-life product, as the adhesive is a part of another product, so the impacts of demolition are assumed zero (C1). The dismantled structure on which the adhesive is applied to is delivered to the nearest construction waste treatment plant (C2). The heating value of dried product is assumed negligible so 100% of the adhesive structure is going to inert material landfill (C4). The heating value of dried product is assumed negligible (D).

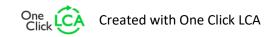






MANUFACTURING PROCESS (A3)

MAIN RAW MATERIALS POLYMER DISPERSION WATER CHEMICAL PRODUCTION Lempäälä PLASTIC CANS PLASTIC BOTTLES







LIFE-CYCLE ASSESSMENT

CUT-OFF CRITERIA

The study does not exclude any modules or processes which are stated mandatory in the reference standard and the applied PCR. The study does not exclude any hazardous materials or substances. The study includes all major raw material and energy consumption. All inputs and outputs of the unit processes, for which data is available for, are included in the calculation. There is no neglected unit process more than 1% of total mass or energy flows. The module specific total neglected input and output flows also do not exceed 5% of energy usage or mass.

ALLOCATION, ESTIMATES AND ASSUMPTIONS

Allocation is required if some material, energy, and waste data cannot be measured separately for the product under investigation. All allocations are done as per the reference standards and the applied PCR. In this study, allocation has been done in the following ways:

Data type	Allocation
Raw materials	No allocation
Packaging materials	No allocation
Ancillary materials	No allocation
Manufacturing energy and waste	Allocated by mass or volume

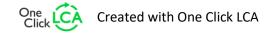
AVERAGES AND VARIABILITY

Type of average	Multiple products
Averaging method	Mass average
Variation in GWP-fossil for A1-A3	0 %

This EPD is factory specific and does not contain average calculations between factories.

LCA SOFTWARE AND BIBLIOGRAPHY

This EPD has been created using One Click LCA EPD Generator. The LCA and EPD have been prepared according to the reference standards and ISO 14040/14044. Ecoinvent 3.6, Plastic Europe and One Click LCA databases were used as sources of environmental data.







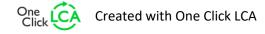
ENVIRONMENTAL IMPACT DATA

CORE ENVIRONMENTAL IMPACT INDICATORS – EN 15804+A2, PEF

Impact category	Unit	A1	A2	A3	A1-A3	A4	A5	B1	B2	В3	B4	B5	В6	В7	C1	C2	С3	C4	D
GWP – total ¹⁾	kg CO₂e	3,09E-1	4,16E-2	5,11E-1	8,61E-1	3,79E-2	8,99E-3	MND	3,3E-3	4,55E-3	0E0	5,28E-3	0E0						
GWP – fossil	kg CO₂e	3,29E-1	4,16E-2	4,01E-1	7,71E-1	3,82E-2	8,09E-3	MND	3,3E-3	4,54E-3	0E0	5,27E-3	0E0						
GWP – biogenic	kg CO₂e	-2,01E-2	1,42E-5	1,1E-1	8,95E-2	2,34E-5	8,96E-4	MND	9,17E-7	3,3E-6	0E0	1,04E-5	0E0						
GWP – LULUC	kg CO₂e	2,51E-4	1,85E-5	2,39E-4	5,08E-4	1,35E-5	5,22E-6	MND	2,79E-7	1,37E-6	0E0	1,56E-6	0E0						
Ozone depletion pot.	kg CFC-11e	6,31E-8	9,17E-9	7,85E-7	8,57E-7	8,76E-9	8,66E-9	MND	7,12E-10	1,07E-9	0E0	2,17E-9	0E0						
Acidification potential	mol H+e	1,93E-3	5,35E-4	3,35E-3	5,81E-3	1,57E-4	5,97E-5	MND	3,45E-5	1,91E-5	0E0	5E-5	0E0						
EP-freshwater ²⁾	kg Pe	1,15E-5	3,04E-7	4,79E-4	4,91E-4	3,3E-7	4,91E-6	MND	1,33E-8	3,7E-8	0E0	6,36E-8	0E0						
EP-marine	kg Ne	2,53E-4	1,38E-4	1,07E-2	1,1E-2	4,66E-5	1,11E-4	MND	1,52E-5	5,75E-6	0E0	1,72E-5	0E0						
EP-terrestrial	mol Ne	4,42E-3	1,53E-3	9,21E-3	1,52E-2	5,15E-4	1,57E-4	MND	1,67E-4	6,35E-5	0E0	1,9E-4	0E0						
POCP ("smog")3)	kg NMVOCe	8,83E-4	4,17E-4	1,59E-3	2,89E-3	1,62E-4	3,06E-5	MND	4,59E-5	2,04E-5	0E0	5,51E-5	0E0						
ADP-minerals & metals ⁴⁾	kg Sbe	5,74E-6	8,06E-7	8,09E-6	1,46E-5	9,54E-7	1,56E-7	MND	5,03E-9	7,75E-8	0E0	4,81E-8	0E0						
ADP-fossil resources	MJ	6,27E0	6,03E-1	6,68E0	1,36E1	5,83E-1	1,41E-1	MND	4,54E-2	7,07E-2	0E0	1,47E-1	0E0						
Water use ⁵⁾	m³e depr.	4,3E-1	1,88E-3	-9,24E0	-8,81E0	2,07E-3	-8,8E-2	MND	8,46E-5	2,63E-4	0E0	6,81E-3	0E0						

ADDITIONAL (OPTIONAL) ENVIRONMENTAL IMPACT INDICATORS – EN 15804+A2, PEF

Impact category	Unit	A1	A2	А3	A1-A3	A4	A5	B1	B2	B3	B4	B5	B6	B7	C1	C2	C3	C4	D
Particulate matter	Incidence	2,48E-8	2,6E-9	4,3E-8	7,04E-8	2,95E-9	7,34E-10	MND	9,14E-10	4,11E-10	0E0	9,72E-10	0E0						
Ionizing radiation ⁶⁾	kBq U235e	1,79E-2	2,62E-3	1,19E-1	1,4E-1	2,55E-3	1,42E-3	MND	1,94E-4	3,09E-4	0E0	6,04E-4	0E0						
Ecotoxicity (freshwater)	CTUe	5,08E0	4,44E-1	1,98E2	2,04E2	4,55E-1	2,04E0	MND	2,66E-2	5,4E-2	0E0	9,29E-2	0E0						
Human toxicity, cancer	CTUh	1,45E-10	1,67E-11	1,77E-9	1,93E-9	1,29E-11	1,95E-11	MND	9,53E-13	1,38E-12	0E0	2,2E-12	0E0						
Human tox. non-cancer	CTUh	7,07E-9	4,75E-10	5,23E-8	5,99E-8	5,22E-10	6,04E-10	MND	2,35E-11	6,4E-11	0E0	6,79E-11	0E0						
SQP ⁷⁾	-	2,77E-1	4,92E-1	1,03E0	1,8E0	6,5E-1	2,45E-2	MND	1,16E-3	1,07E-1	0E0	2,5E-1	0E0						







USE OF NATURAL RESOURCES

Impact category	Unit	A1	A2	А3	A1-A3	A4	A5	B1	B2	В3	B4	B5	В6	В7	C1	C2	С3	C4	D
Renew. PER as energy ⁸⁾	MJ	1E0	7,28E-3	4,27E0	5,29E0	8,28E-3	5,29E-2	MND	2,45E-4	8,9E-4	0E0	1,19E-3	0E0						
Renew. PER as material	MJ	0E0	0E0	0E0	0E0	0E0	0E0	MND	0E0	0E0	0E0	0E0	0E0						
Total use of renew. PER	MJ	1E0	7,28E-3	4,27E0	5,29E0	8,28E-3	5,29E-2	MND	2,45E-4	8,9E-4	0E0	1,19E-3	0E0						
Non-re. PER as energy	MJ	5,58E0	6,03E-1	4,99E0	1,12E1	5,83E-1	1,18E-1	MND	4,54E-2	7,07E-2	0E0	1,47E-1	0E0						
Non-re. PER as material	MJ	6,83E-1	0E0	1,69E0	2,37E0	0E0	2,37E-2	MND	0E0	0E0	0E0	0E0	0E0						
Total use of non-re. PER	MJ	6,27E0	6,03E-1	6,68E0	1,36E1	5,83E-1	1,41E-1	MND	4,54E-2	7,07E-2	0E0	1,47E-1	0E0						
Secondary materials	kg	1,51E-3	0E0	0E0	1,51E-3	0E0	1,51E-5	MND	0E0	0E0	0E0	0E0	0E0						
Renew. secondary fuels	MJ	0E0	0E0	0E0	0E0	0E0	0E0	MND	0E0	0E0	0E0	0E0	0E0						
Non-ren. secondary fuels	MJ	0E0	0E0	0E0	0E0	0E0	0E0	MND	0E0	0E0	0E0	0E0	0E0						
Use of net fresh water	m³	3,49E-3	9,81E-5	4,76E0	4,76E0	1,11E-4	4,76E-2	MND	4,01E-6	1,47E-5	0E0	1,61E-4	0E0						

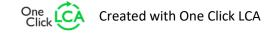
⁸⁾ PER = Primary energy resources.

END OF LIFE – WASTE

Impact category	Unit	A1	A2	A3	A1-A3	A4	A5	B1	B2	В3	B4	B5	В6	B7	C1	C2	С3	C4	D
Hazardous waste	kg	1,49E-2	6,4E-4	4,9E-2	6,45E-2	6,07E-4	6,51E-4	MND	4,88E-5	6,87E-5	0E0	1,37E-4	0E0						
Non-hazardous waste	kg	4,94E-1	4,02E-2	1,22E0	1,75E0	5,04E-2	1,8E-2	MND	5,22E-4	7,6E-3	0E0	1E0	0E0						
Radioactive waste	kg	1,92E-5	4,15E-6	1,14E-5	3,47E-5	3,99E-6	3,87E-7	MND	3,18E-7	4,85E-7	0E0	9,74E-7	0E0						

END OF LIFE – OUTPUT FLOWS

Impact category	Unit	A1	A2	А3	A1-A3	A4	A5	B1	B2	В3	B4	B5	В6	B7	C1	C2	С3	C4	D
Components for re-use	kg	0E0	0E0	0E0	0E0	0E0	0E0	MND	0E0	0E0	0E0	0E0	0E0						
Materials for recycling	kg	0E0	0E0	0E0	0E0	0E0	0E0	MND	0E0	0E0	0E0	0E0	0E0						
Materials for energy rec	kg	0E0	0E0	0E0	0E0	0E0	0E0	MND	0E0	0E0	0E0	0E0	0E0						
Exported energy	MJ	0E0	0E0	0E0	0E0	0E0	0E0	MND	0E0	0E0	0E0	0E0	0E0						

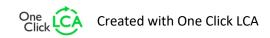






ENVIRONMENTAL IMPACTS – EN 15804+A1, CML / ISO 21930

Impact category	Unit	A1	A2	A3	A1-A3	A4	A5	B1	B2	В3	B4	B5	B6	B7	C1	C2	C3	C4	D
Global Warming Pot.	kg CO₂e	3,17E-1	4,13E-2	3,96E-1	7,54E-1	3,79E-2	7,91E-3	MND	3,27E-3	4,5E-3	0E0	5,17E-3	0E0						
Ozone depletion Pot.	kg CFC-11e	6,35E-8	7,29E-9	7,86E-7	8,57E-7	6,97E-9	8,64E-9	MND	5,63E-10	8,49E-10	0E0	1,72E-9	0E0						
Acidification	kg SO₂e	1,5E-3	3,92E-4	2,54E-3	4,44E-3	7,79E-5	4,52E-5	MND	4,87E-6	9,25E-6	0E0	2,08E-5	0E0						
Eutrophication	kg PO ₄ ³e	4,7E-4	4,93E-5	6,93E-3	7,44E-3	1,62E-5	7,46E-5	MND	8,57E-7	1,87E-6	0E0	4,03E-6	0E0						
POCP ("smog")	kg C ₂ H ₄ e	1,2E-4	1,24E-5	1,08E-4	2,4E-4	5,04E-6	2,45E-6	MND	5,01E-7	5,86E-7	0E0	1,53E-6	0E0						
ADP-elements	kg Sbe	5,74E-6	8,06E-7	8,09E-6	1,46E-5	9,54E-7	1,56E-7	MND	5,03E-9	7,75E-8	0E0	4,81E-8	0E0						
ADP-fossil	MJ	6,27E0	6,03E-1	6,68E0	1,36E1	5,83E-1	1,41E-1	MND	4,54E-2	7,07E-2	0E0	1,47E-1	0E0						







VERIFICATION STATEMENT

VERIFICATION PROCESS FOR THIS EPD

This EPD has been verified in accordance with ISO 14025 by an independent, third-party verifier by reviewing results, documents and compliancy with reference standard, ISO 14025 and ISO 14040/14044, following the process and checklists of the program operator for:

- This Environmental Product Declaration
- The Life-Cycle Assessment used in this EPD
- The digital background data for this EPD

Why does verification transparency matter? Read more online This EPD has been generated by One Click LCA EPD generator, which has been verified and approved by the EPD Hub.

THIRD-PARTY VERIFICATION STATEMENT

I hereby confirm that, following detailed examination, I have not established any relevant deviations by the studied Environmental Product Declaration (EPD), its LCA and project report, in terms of the data collected and used in the LCA calculations, the way the LCA-based calculations have been carried out, the presentation of environmental data in the EPD, and other additional environmental information, as present with respect to the procedural and methodological requirements in ISO 14025:2010 and reference standard.

I confirm that the company-specific data has been examined as regards plausibility and consistency; the declaration owner is responsible for its factual integrity and legal compliance.

I confirm that I have sufficient knowledge and experience of construction products, this specific product category, the construction industry, relevant standards, and the geographical area of the EPD to carry out this verification.

I confirm my independence in my role as verifier; I have not been involved in the execution of the LCA or in the development of the declaration and have no conflicts of interest regarding this verification.

Elisabet Amat as an authorized verifier acting for EPD Hub Limited 23.12.2022





