



# **ENVIRONMENTAL PRODUCT DECLARATION**

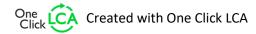
IN ACCORDANCE WITH EN 15804+A2 & ISO 14025 / ISO 21930

# Kiilto Airblock Fiber Kiilto Oy



# EPD HUB, HUB-0755

Publishing date 13 October 2023, last updated on 13 October 2023, valid until 13 October 2028.







# **GENERAL INFORMATION**

#### **MANUFACTURER**

Manufacturer	Kiilto Oy
Address	Tampereentie 408, 33880 Lempäälä
Contact details	productsafety@kiilto.com
Website	www.kiilto.com

# **EPD STANDARDS, SCOPE AND VERIFICATION**

EPD Hub, hub@epdhub.com
EN 15804+A2:2019 and ISO 14025
EPD Hub Core PCR version 1.0, 1 Feb 2022
Construction product
Third party verified EPD
Cradle to gate with modules A4, C1-C4, D
Satu Kytöviita, Kiilto Oy
Independent verification of this EPD and data, according to ISO 14025:  ☐ Internal certification ☑ External verification
Magaly González Vázquez, as an authorized verifier acting for EPD Hub Limited

The manufacturer has the sole ownership, liability, and responsibility for the EPD. EPDs within the same product category but from different programs may not be comparable. EPDs of construction products may not be comparable if they do not comply with EN 15804 and if they are not compared in a building context.

# **PRODUCT**

Product name	Kiilto Airblock Fiber
Product reference	T2708
Place of production	Kiilto Oy Lempäälä, Finland
Period for data	01/01/2022-31/12/2022
Averaging in EPD	No averaging
Variation in GWP-fossil for A1-A3	-

# **ENVIRONMENTAL DATA SUMMARY**

Declared unit	1 kg of Kiilto Airblock Fiber sealant
Declared unit mass	1 kg
GWP-fossil, A1-A3 (kgCO2e)	2,14E0
GWP-total, A1-A3 (kgCO2e)	2,15E0
Secondary material, inputs (%)	0,535
Secondary material, outputs (%)	0,0
Total energy use, A1-A3 (kWh)	15,4
Total water use, A1-A3 (m3e)	3,56E0





# PRODUCT AND MANUFACTURER

#### **ABOUT THE MANUFACTURER**

Kiilto is a growing, family-owned company, with over a hundred-year history and a vision looking ahead to 2080. We develop, produce and sell chemical industry solutions in four business areas: construction, industrial adhesives and fireproofing, professional hygiene and consumer goods. Please find more info at www.kiilto.com.

#### PRODUCT DESCRIPTION

Kiilto Airblock Fiber is a one-component, fibre reinforced, water-based, solvent-free and paste sealing agent. Can be applied with a brush or roller on vertical, horizontal and ceiling surfaces. M1-certificate.

Further information can be found at www.kiilto.com.

#### PRODUCT RAW MATERIAL MAIN COMPOSITION

Raw material category	Amount, mass- %	Material origin
Minerals	20-30	EU
Fossil materials	60-70	EU

#### **BIOGENIC CARBON CONTENT**

Product's biogenic carbon content at the factory gate

Biogenic carbon content in product, kg C -

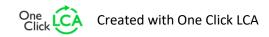
Biogenic carbon content in packaging, kg C -

#### **FUNCTIONAL UNIT AND SERVICE LIFE**

Declared unit	1 kg of Kiilto Airblock Fiber sealant
Mass per declared unit	1 kg

# **SUBSTANCES, REACH - VERY HIGH CONCERN**

The product does not contain any REACH SVHC substances in amounts greater than 0,1 % (1000 ppm).







# **PRODUCT LIFE-CYCLE**

#### SYSTEM BOUNDARY

This EPD covers the life-cycle modules listed in the following table.

Pro	duct s	tage		embly age			U	se sta	ge		En	d of I	ife sta	ige	Beyond the system boundaries			
A1	A2	А3	A4	A5	B1	B1 B2 B3 B4 B5 B6 B7 C1 C2 C3										D		
X	x	x	x	MN D	MN D										x	x		
Raw materials	Transport	Manufacturing	Transport	Assembly	Use	Maintenance	Repair	Replacement	Refurbishment	Operational energy use	Operational water use	Deconstr./demol.	Transport	Waste processing	Disposal	Reuse	Recovery	Recycling

Modules not declared = MND. Modules not relevant = MNR.

#### **MANUFACTURING AND PACKAGING (A1-A3)**

The environmental impacts considered for the product stage cover the manufacturing of raw materials used in the production as well as packaging materials and other ancillary materials. Also, fuels used by machines, and handling of waste formed in the production processes at the manufacturing facilities are included in this stage. The study also considers the material losses occurring during the manufacturing processes as well as losses during electricity transmission.

The production of the sealant product consists of four steps: raw material manufacturing, raw material transportation to Kiilto, mixing, packaging. During the mixing water polymer dispersion and filler are mixed together. Then the product is packed in plastic can. The capacity of the can is 10 kg.

Eventually, the product is moved out and transported to the customer in the package.

The study also considers the material losses occurring during the manufacturing processes as well as losses during electricity transmission. There is no internal transport in the factory site because manufacturing place is very compact. Only resource that has been used is electricity. Emissions to air are not relevant either.

# **TRANSPORT AND INSTALLATION (A4-A5)**

Transportation impacts occurred from final products delivery to construction site (A4) cover fuel direct exhaust emissions, environmental impacts of fuel production, as well as related infrastructure emissions.

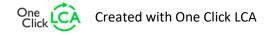
The transportation distance is defined according to average distance. Average distance of transportation from production plant to building site is assumed as 300 km and the transportation method is assumed to be lorry. Vehicle capacity utilization volume factor is assumed to be 100 % which means full load. In reality, it may vary but as role of transportation emissions in total results is small, the variety in load is assumed to be negligible. Empty returns are not taken into account as it is assumed that return trip is used by the transportation company to serve the needs of other clients. Transportation does not cause losses as product are packaged properly. Also, volume capacity utilization factor is assumed to be 100 % for the nested packaged products.

Installation does not apply to the product and that is why there are no material or energy consumption to be considered during the installation stage.

# **PRODUCT USE AND MAINTENANCE (B1-B7)**

Product use and maintenance is considered negligible due to their minor existence.

Air, soil, and water impacts during the use phase have not been studied.





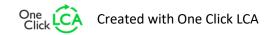


# PRODUCT END OF LIFE (C1-C4, D)

At the end-of-life, in the demolition phase 100 % of the waste is assumed to be collected as separate construction waste. The consumption of energy and natural resources is negligible for disassembling of the end-of-life product, as the sealant is a part of another product, so the impacts of demolition are assumed to be very small (C1). The dismantled structure on which the sealant is applied to is delivered to the nearest construction waste treatment plant (C2). At the waste treatment plant, waste that can be reused for energy is separated and diverted for further use (C3). The heating value of dried product is assumed negligible so the sealant on the 100 % of structure going to incineration is considered in final disposal as incineration without energy recovery (C4). The heating value of dried product is assumed negligible (D).

# **MANUFACTURING PROCESS (A3)**

# ADDITIVES CHEMICAL PRODUCTION Lempäälä PACKAGES







# LIFE-CYCLE ASSESSMENT

#### **CUT-OFF CRITERIA**

The study does not exclude any modules or processes which are stated mandatory in the reference standard and the applied PCR. The study does not exclude any hazardous materials or substances. The study includes all major raw material and energy consumption. All inputs and outputs of the unit processes, for which data is available for, are included in the calculation. There is no neglected unit process more than 1% of total mass or energy flows. The module specific total neglected input and output flows also do not exceed 5% of energy usage or mass.

### **ALLOCATION, ESTIMATES AND ASSUMPTIONS**

Allocation is required if some material, energy, and waste data cannot be measured separately for the product under investigation. All allocations are done as per the reference standards and the applied PCR. In this study, allocation has been done in the following ways:

Data type	Allocation
Raw materials	No allocation
Packaging materials	No allocation
Ancillary materials	No allocation
Manufacturing energy and waste	Allocated by mass or volume


#### **AVERAGES AND VARIABILITY**

Type of average	No averaging
Averaging method	Not applicable
Variation in GWP-fossil for A1-A3	-

This EPD is product and factory specific and does not contain average calculations.

#### LCA SOFTWARE AND BIBLIOGRAPHY

This EPD has been created using One Click LCA EPD Generator. The LCA and EPD have been prepared according to the reference standards and ISO 14040/14044. Ecoinvent 3.6, Plastic Europe and One Click LCA databases were used as sources of environmental data.







# **ENVIRONMENTAL IMPACT DATA**

#### CORE ENVIRONMENTAL IMPACT INDICATORS – EN 15804+A2, PEF

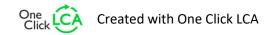
Impact category	Unit	A1	A2	А3	A1-A3	A4	A5	B1	B2	В3	B4	B5	B6	B7	C1	C2	С3	C4	D
GWP – total <sup>1)</sup>	kg CO₂e	1,86E+00	1,66E-01	1,28E-01	2,15E+00	3,97E-02	0,00E+00	MND	3,30E-03	4,72E-03	0,00E+00	5,47E-03	0,00E+00						
GWP – fossil	kg CO₂e	1,85E+00	1,66E-01	1,28E-01	2,14E+00	3,96E-02	0,00E+00	MND	3,30E-03	4,71E-03	0,00E+00	5,46E-03	0,00E+00						
GWP – biogenic	kg CO₂e	1,01E-02	8,02E-05	1,80E-04	1,04E-02	2,43E-05	0,00E+00	MND	9,17E-07	3,42E-06	0,00E+00	1,08E-05	0,00E+00						
GWP – LULUC	kg CO₂e	1,56E-04	6,54E-05	1,01E-05	2,31E-04	1,40E-05	0,00E+00	MND	2,79E-07	1,42E-06	0,00E+00	1,62E-06	0,00E+00						
Ozone depletion pot.	kg CFC-11e	2,40E-08	3,74E-08	5,73E-07	6,35E-07	9,09E-09	0,00E+00	MND	7,12E-10	1,11E-09	0,00E+00	2,25E-09	0,00E+00						
Acidification potential	mol H⁺e	1,48E-02	1,42E-03	4,01E-04	1,66E-02	1,63E-04	0,00E+00	MND	3,45E-05	1,98E-05	0,00E+00	5,18E-05	0,00E+00						
EP-freshwater <sup>2)</sup>	kg Pe	1,28E-05	1,32E-06	6,11E-06	2,02E-05	3,43E-07	0,00E+00	MND	1,33E-08	3,83E-08	0,00E+00	6,60E-08	0,00E+00						
EP-marine	kg Ne	2,52E-03	3,82E-04	9,19E-05	3,00E-03	4,84E-05	0,00E+00	MND	1,52E-05	5,96E-06	0,00E+00	1,78E-05	0,00E+00						
EP-terrestrial	mol Ne	2,62E-02	4,24E-03	8,85E-04	3,13E-02	5,34E-04	0,00E+00	MND	1,67E-04	6,59E-05	0,00E+00	1,97E-04	0,00E+00						
POCP ("smog")3)	kg NMVOCe	8,83E-03	1,20E-03	3,29E-04	1,04E-02	1,68E-04	0,00E+00	MND	4,59E-05	2,12E-05	0,00E+00	5,71E-05	0,00E+00						
ADP-minerals & metals <sup>4)</sup>	kg Sbe	3,52E-06	4,48E-06	3,31E-07	8,33E-06	9,90E-07	0,00E+00	MND	5,03E-09	8,04E-08	0,00E+00	4,99E-08	0,00E+00						
ADP-fossil resources	MJ	4,76E+01	2,97E+00	3,02E+00	5,36E+01	6,05E-01	0,00E+00	MND	4,54E-02	7,33E-02	0,00E+00	1,53E-01	0,00E+00						
Water use <sup>5)</sup>	m³e depr.	1,49E+00	8,24E-03	1,33E-01	1,63E+00	2,15E-03	0,00E+00	MND	8,46E-05	2,73E-04	0,00E+00	7,06E-03	0,00E+00						

<sup>1)</sup> GWP = Global Warming Potential; 2) EP = Eutrophication potential. Required characterisation method and data are in kg P-eq. Multiply by 3,07 to get PO4e; 3) POCP = Photochemical ozone formation; 4) ADP = Abiotic depletion potential; 5) EN 15804+A2 disclaimer for Abiotic depletion and Water use and optional indicators except Particulate matter and Ionizing radiation, human health. The results of these environmental impact indicators shall be used with care as the uncertainties on these results are high or as there is limited experience with the indicator.

# ADDITIONAL (OPTIONAL) ENVIRONMENTAL IMPACT INDICATORS – EN 15804+A2, PEF

Impact category	Unit	A1	A2	А3	A1-A3	A4	A5	B1	B2	В3	B4	B5	B6	В7	C1	C2	C3	C4	D
Particulate matter	Incidence	1,25E-07	1,16E-08	3,33E-09	1,40E-07	3,06E-09	0,00E+00	MND	9,14E-10	4,26E-10	0,00E+00	1,01E-09	0,00E+00						
Ionizing radiation <sup>6)</sup>	kBq U235e	1,09E-02	1,08E-02	7,96E-02	1,01E-01	2,64E-03	0,00E+00	MND	1,94E-04	3,20E-04	0,00E+00	6,26E-04	0,00E+00						
Ecotoxicity (freshwater)	CTUe	1,99E+01	1,87E+00	1,27E+00	2,30E+01	4,72E-01	0,00E+00	MND	2,66E-02	5,60E-02	0,00E+00	9,64E-02	0,00E+00						
Human toxicity, cancer	CTUh	6,12E-10	6,09E-11	3,16E-11	7,04E-10	1,34E-11	0,00E+00	MND	9,53E-13	1,43E-12	0,00E+00	2,28E-12	0,00E+00						
Human tox. non-cancer	CTUh	4,55E-08	2,08E-09	1,11E-09	4,87E-08	5,42E-10	0,00E+00	MND	2,35E-11	6,64E-11	0,00E+00	7,04E-11	0,00E+00						
SQP <sup>7)</sup>	-	8,93E-01	2,39E+00	3,02E-02	3,32E+00	6,74E-01	0,00E+00	MND	1,16E-03	1,11E-01	0,00E+00	2,60E-01	0,00E+00						

<sup>6)</sup> EN 15804+A2 disclaimer for Ionizing radiation, human health. This impact category deals mainly with the eventual impact of low dose ionizing radiation on human health of the nuclear fuel cycle. It does not consider effects due to possible nuclear accidents, occupational exposure nor due to radioactive waste disposal in underground facilities. Potential ionizing radiation from the soil, from radon and from some construction materials is also not measured by this indicator; 7) SQP = Land use related impacts/soil quality.







# **USE OF NATURAL RESOURCES**

Impact category	Unit	A1	A2	А3	A1-A3	A4	A5	B1	B2	В3	B4	B5	В6	В7	C1	C2	С3	C4	D
Renew. PER as energy <sup>8)</sup>	MJ	3,40E-01	3,25E-02	3,08E+00	3,45E+00	8,59E-03	0,00E+00	MND	2,45E-04	9,23E-04	0,00E+00	1,23E-03	0,00E+00						
Renew. PER as material	MJ	0,00E+00	0,00E+00	0,00E+00	0,00E+00	0,00E+00	0,00E+00	MND	0,00E+00	0,00E+00	0,00E+00	0,00E+00	0,00E+00						
Total use of renew. PER	MJ	3,40E-01	3,25E-02	3,08E+00	3,45E+00	8,59E-03	0,00E+00	MND	2,45E-04	9,23E-04	0,00E+00	1,23E-03	0,00E+00						
Non-re. PER as energy	MJ	4,77E+01	2,47E+00	1,75E+00	5,19E+01	6,05E-01	0,00E+00	MND	4,54E-02	7,33E-02	0,00E+00	1,53E-01	0,00E+00						
Non-re. PER as material	MJ	0,00E+00	0,00E+00	1,27E+00	1,27E+00	0,00E+00	0,00E+00	MND	0,00E+00	0,00E+00	0,00E+00	-1,27E+00	0,00E+00						
Total use of non-re. PER	MJ	4,77E+01	2,47E+00	3,02E+00	5,31E+01	6,05E-01	0,00E+00	MND	4,54E-02	7,33E-02	0,00E+00	-1,12E+00	0,00E+00						
Secondary materials	kg	5,35E-03	0,00E+00	0,00E+00	5,35E-03	0,00E+00	0,00E+00	MND	0,00E+00	0,00E+00	0,00E+00	0,00E+00	0,00E+00						
Renew. secondary fuels	MJ	0,00E+00	0,00E+00	0,00E+00	0,00E+00	0,00E+00	0,00E+00	MND	0,00E+00	0,00E+00	0,00E+00	0,00E+00	0,00E+00						
Non-ren. secondary fuels	MJ	0,00E+00	0,00E+00	0,00E+00	0,00E+00	0,00E+00	0,00E+00	MND	0,00E+00	0,00E+00	0,00E+00	0,00E+00	0,00E+00						
Use of net fresh water	m³	9,33E-03	4,36E-04	3,55E+00	3,56E+00	1,15E-04	0,00E+00	MND	4,01E-06	1,53E-05	0,00E+00	1,67E-04	0,00E+00						

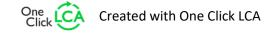
<sup>8)</sup> PER = Primary energy resources.

# **END OF LIFE – WASTE**

Impact category	Unit	A1	A2	А3	A1-A3	A4	A5	B1	B2	В3	B4	B5	В6	B7	C1	C2	С3	C4	D
Hazardous waste	kg	5,68E-02	2,59E-03	1,37E-02	7,30E-02	6,29E-04	0,00E+00	MND	4,88E-05	7,12E-05	0,00E+00	1,42E-04	0,00E+00						
Non-hazardous waste	kg	5,43E-01	1,90E-01	3,62E-01	1,09E+00	5,23E-02	0,00E+00	MND	5,22E-04	7,88E-03	0,00E+00	1,04E+00	0,00E+00						
Radioactive waste	kg	1,06E-05	1,70E-05	1,64E-07	2,77E-05	4,14E-06	0,00E+00	MND	3,18E-07	5,03E-07	0,00E+00	1,01E-06	0,00E+00						

# **END OF LIFE – OUTPUT FLOWS**

Impact category	Unit	A1	A2	А3	A1-A3	A4	A5	B1	B2	В3	B4	B5	В6	B7	C1	C2	C3	C4	D
Components for re-use	kg	0,00E+00	0,00E+00	0,00E+00	0,00E+00	0,00E+00	0,00E+00	MND	0,00E+00	0,00E+00	0,00E+00	0,00E+00	0,00E+00						
Materials for recycling	kg	0,00E+00	0,00E+00	0,00E+00	0,00E+00	0,00E+00	0,00E+00	MND	0,00E+00	0,00E+00	0,00E+00	0,00E+00	0,00E+00						
Materials for energy rec	kg	0,00E+00	0,00E+00	1,11E-02	1,11E-02	0,00E+00	0,00E+00	MND	0,00E+00	0,00E+00	0,00E+00	0,00E+00	0,00E+00						
Exported energy	MJ	0,00E+00	0,00E+00	0,00E+00	0,00E+00	0,00E+00	0,00E+00	MND	0,00E+00	0,00E+00	0,00E+00	0,00E+00	0,00E+00						

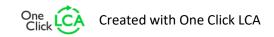






# ENVIRONMENTAL IMPACTS – EN 15804+A1, CML / ISO 21930

Impact category	Unit	A1	A2	А3	A1-A3	A4	A5	B1	B2	В3	B4	B5	В6	В7	C1	C2	С3	C4	D
Global Warming Pot.	kg CO₂e	1,66E+00	1,97E-01	1,24E-01	1,98E+00	3,93E-02	0,00E+00	MND	3,27E-03	4,67E-03	0,00E+00	5,36E-03	0,00E+00						
Ozone depletion Pot.	kg CFC <sub>-11</sub> e	2,45E-08	3,57E-08	5,71E-07	6,31E-07	7,23E-09	0,00E+00	MND	5,63E-10	8,81E-10	0,00E+00	1,78E-09	0,00E+00						
Acidification	kg SO₂e	1,30E-02	1,05E-03	3,34E-04	1,44E-02	8,08E-05	0,00E+00	MND	4,87E-06	9,59E-06	0,00E+00	2,16E-05	0,00E+00						
Eutrophication	kg PO <sub>4</sub> ³e	1,35E-03	1,52E-04	8,34E-05	1,58E-03	1,68E-05	0,00E+00	MND	8,57E-07	1,94E-06	0,00E+00	4,18E-06	0,00E+00						
POCP ("smog")	kg C <sub>2</sub> H <sub>4</sub> e	4,83E-04	4,06E-05	2,30E-05	5,47E-04	5,22E-06	0,00E+00	MND	5,01E-07	6,08E-07	0,00E+00	1,58E-06	0,00E+00						
ADP-elements	kg Sbe	3,52E-06	4,48E-06	3,31E-07	8,33E-06	9,90E-07	0,00E+00	MND	5,03E-09	8,04E-08	0,00E+00	4,99E-08	0,00E+00						
ADP-fossil	MJ	4,76E+01	2,97E+00	3,02E+00	5,36E+01	6,05E-01	0,00E+00	MND	4,54E-02	7,33E-02	0,00E+00	1,53E-01	0,00E+00						







# **VERIFICATION STATEMENT**

#### **VERIFICATION PROCESS FOR THIS EPD**

This EPD has been verified in accordance with ISO 14025 by an independent, third-party verifier by reviewing results, documents and compliancy with reference standard, ISO 14025 and ISO 14040/14044, following the process and checklists of the program operator for:

- This Environmental Product Declaration
- The Life-Cycle Assessment used in this EPD
- The digital background data for this EPD

Why does verification transparency matter? Read more online This EPD has been generated by One Click LCA EPD generator, which has been verified and approved by the EPD Hub.

#### THIRD-PARTY VERIFICATION STATEMENT

I hereby confirm that, following detailed examination, I have not established any relevant deviations by the studied Environmental Product Declaration (EPD), its LCA and project report, in terms of the data collected and used in the LCA calculations, the way the LCA-based calculations have been carried out, the presentation of environmental data in the EPD, and other additional environmental information, as present with respect to the procedural and methodological requirements in ISO 14025:2010 and reference standard.

I confirm that the company-specific data has been examined as regards plausibility and consistency; the declaration owner is responsible for its factual integrity and legal compliance.

I confirm that I have sufficient knowledge and experience of construction products, this specific product category, the construction industry, relevant standards, and the geographical area of the EPD to carry out this verification.

I confirm my independence in my role as verifier; I have not been involved in the execution of the LCA or in the development of the declaration and have no conflicts of interest regarding this verification.

Magaly González Vázquez, as an authorized verifier acting for EPD Hub Limited

13.10.2023



