



ENVIRONMENTAL PRODUCT DECLARATION

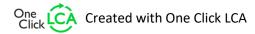
IN ACCORDANCE WITH EN 15804+A2 & ISO 14025 / ISO 21930

Kiilto Highflex S2 DF Kiilto Oy



EPD HUB, HUB-0423

Publishing date 07 May 2023, last updated date 07 May 2023, valid until 07 May 2028







GENERAL INFORMATION

MANUFACTURER

Manufacturer	Kiilto Oy
Address	Tampereentie 408, 33880 Lempäälä
Contact details	productsafety@kiilto.com
Website	www.kiilto.com

EPD STANDARDS, SCOPE AND VERIFICATION

EPD Hub, hub@epdhub.com
EN 15804+A2:2019 and ISO 14025
EPD Hub Core PCR version 1.0, 1 Feb 2022
Construction product
Third party verified EPD
Cradle to gate with modules A4, C1-C4, D
Satu Kytöviita, Kiilto Oy
Independent verification of this EPD and data, according to ISO 14025: ☐ Internal certification ☑ External verification
E.A as an authorized verifier acting for EPD Hub Limited

The manufacturer has the sole ownership, liability, and responsibility for the EPD. EPDs within the same product category but from different programs may not be comparable. EPDs of construction products may not be comparable if they do not comply with EN 15804 and if they are not compared in a building context.

PRODUCT

Product name	Kiilto Highflex S2 DF
Product reference	T3947
Place of production	Finland
Period for data	2021
Averaging in EPD	No averaging
Variation in GWP-fossil for A1-A3	%

ENVIRONMENTAL DATA SUMMARY

Declared unit	1 kg of Kiilto Highflex S2 DF compound
Declared unit mass	1 kg
GWP-fossil, A1-A3 (kgCO2e)	1,21E0
GWP-total, A1-A3 (kgCO2e)	1,2E0
Secondary material, inputs (%)	0,0875
Secondary material, outputs (%)	0,0
Total energy use, A1-A3 (kWh)	4,95
Total water use, A1-A3 (m3e)	0,0061





PRODUCT AND MANUFACTURER

ABOUT THE MANUFACTURER

Kiilto is a growing, family-owned company, with over a hundred-year history and a vision looking ahead to 2080. We develop, produce and sell chemical industry solutions in four business areas: construction, industrial adhesives and fireproofing, professional hygiene and consumer goods. Please find more info at www.kiilto.com.

PRODUCT DESCRIPTION

A dust-reduced, very light, white tiling adhesive with good deformation properties. Ideal for installing e.g. glass mosaic, natural stone such as marble, sauna stove back panels and pre-fabricated steel bathrooms. Also for exterior applications. Cementitious. M1-certificate and CE marking.

Further information can be found at www.kiilto.com.

PRODUCT RAW MATERIAL MAIN COMPOSITION

Raw material category	Amount, mass- %	Material origin
Minerals	20-30	EU
Fossil materials	70-80	EU

BIOGENIC CARBON CONTENT

Product's biogenic carbon content at the factory gate

Biogenic carbon content in product, kg C -

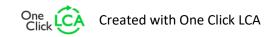
Biogenic carbon content in packaging, kg C -

FUNCTIONAL UNIT AND SERVICE LIFE

Declared unit	1 kg of Kiilto Highflex S2 DF compound
Mass per declared unit	1 kg

SUBSTANCES, REACH - VERY HIGH CONCERN

The product does not contain any REACH SVHC substances in amounts greater than 0.1% (1000 ppm).







PRODUCT LIFE-CYCLE

SYSTEM BOUNDARY

This EPD covers the life-cycle modules listed in the following table.

	rodu			embly age		Use stage								ife st	age	Beyond the system boundaries			
A1	A2	А3	A4	A5	B1	B2	В3	B4	B5	В6	B7	C1	C2	С3	C4				
x	x	x	x	MND	MND	MND MND MND MND MND MND X									x x x x				
Raw materials	Transport	Manufacturing	Transport	Assembly	Use	Maintenance	Repair	Replacement	Refurbishment	Operational energy use	Operational water use	Deconstr./demol.	Transport	Waste processing	Disposal	Reuse	Recovery	Recycling	

Modules not declared = MND. Modules not relevant = MNR.

MANUFACTURING AND PACKAGING (A1-A3)

The environmental impacts considered for the product stage cover the manufacturing of raw materials used in the production as well as packaging materials and other ancillary materials. Also, fuels used by machines, and handling of waste formed in the production processes at the manufacturing facilities are included in this stage. The study also considers the material losses occurring during the manufacturing processes as well as losses during electricity transmission.

Raw materials are simple and come from EU or Finland. Main raw materials are cement, sand and fillers (Calcium carbonate etc.). They have been transported by lorries from middle Europe and shipped to Finland coast where from further chartered to Lempäälä by trucks.

The production of the cementitious adhesive product consists of four steps: raw material manufacturing, raw material transportation to Kiilto, mixing and packaging. During the mixing all raw materials are added in big mixing vessel where they are mixed with together few minutes. Then the

product is packed in polyethylene (PE) bag. 50 % of polyethylene is recycled. The capacity of the bag is 10 kg. The most manufactured package size has been considered in this study. Other package sizes have been considered negligible due their minor existence.

After packaging the product is ready for the delivery to customer. Eventually, the product is moved out and transported to the customer in the package.

There is no internal transport in the factory site because manufacturing place is very compact. The main resource that has been used is electricity and in addition to that a very small amount of district heating. Emissions to air are not relevant either.

TRANSPORT AND INSTALLATION (A4-A5)

Transportation impacts occurred from final products delivery to construction site (A4) cover fuel direct exhaust emissions, environmental impacts of fuel production, as well as related infrastructure emissions.

Transportation impacts occurred from final products delivery to construction site cover direct exhaust emissions of fuel, environmental impacts of fuel production, as well as related infrastructure emissions. Average distance of transportation from production plant to building site is assumed as 300 km and the transportation method is assumed to be lorry. Vehicle capacity utilization volume factor is assumed to be 100 %. The information sources and key assumptions are described below: Raw material transport: This information came from purchasing department and raw material supplier. Used Ecoinvent data 3.6. Lorry generic EURO 5, Transoceanic ship, Train Europe. Internal transport: Not have any.





PRODUCT USE AND MAINTENANCE (B1-B7)

Product use and maintenance is considered negligible due to their minor existence.

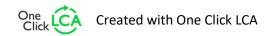
Air, soil, and water impacts during the use phase have not been studied.

PRODUCT END OF LIFE (C1-C4, D)

At the end-of-life, in the demolition phase 100% of the waste is assumed to be collected as separate construction waste. (C1). All of end-of-life product is assumed to be sent to the closest facilities (C2). 90% of the end-of-life product is sent to recycling (C3). 10% is sent to the landfill (C4). Due to the 90% recycling potential, the benefits for recycling brick and load for rock crushing are considered, and the end-of-life product is converted into recycled raw materials (D).

MANUFACTURING PROCESS (A3)









LIFE-CYCLE ASSESSMENT

CUT-OFF CRITERIA

The study does not exclude any modules or processes which are stated mandatory in the reference standard and the applied PCR. The study does not exclude any hazardous materials or substances. The study includes all major raw material and energy consumption. All inputs and outputs of the unit processes, for which data is available for, are included in the calculation. There is no neglected unit process more than 1% of total mass or energy flows. The module specific total neglected input and output flows also do not exceed 5% of energy usage or mass.

ALLOCATION, ESTIMATES AND ASSUMPTIONS

Allocation is required if some material, energy, and waste data cannot be measured separately for the product under investigation. All allocations are done as per the reference standards and the applied PCR. In this study, allocation has been done in the following ways:

Data type	Allocation
Raw materials	No allocation
Packaging materials	No allocation
Ancillary materials	No allocation
Manufacturing energy and waste	Allocated by mass or volume

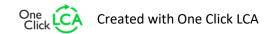
AVERAGES AND VARIABILITY

Type of average	No averaging
Averaging method	Not applicable
Variation in GWP-fossil for A1-A3	%

This EPD is product and factory specific and does not contain average calculations.

LCA SOFTWARE AND BIBLIOGRAPHY

This EPD has been created using One Click LCA EPD Generator. The LCA and EPD have been prepared according to the reference standards and ISO 14040/14044. Ecoinvent 3.6, Plastic Europe and One Click LCA databases were used as sources of environmental data.







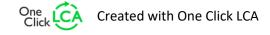
ENVIRONMENTAL IMPACT DATA

CORE ENVIRONMENTAL IMPACT INDICATORS – EN 15804+A2, PEF

Impact category	Unit	A1	A2	А3	A1-A3	A4	A5	B1	B2	В3	B4	B5	В6	В7	C1	C2	C3	C4	D
GWP – total ¹⁾	kg CO₂e	8,39E-1	3,44E-1	1,62E-2	1,2E0	3,79E-2	0E0	MND	3,3E-3	6,38E-3	7,56E-3	5,28E-4	-7,54E-3						
GWP – fossil	kg CO₂e	8,47E-1	3,44E-1	1,61E-2	1,21E0	3,82E-2	0E0	MND	3,3E-3	6,37E-3	7,5E-3	5,27E-4	-7,43E-3						
GWP – biogenic	kg CO₂e	-8,86E-3	4,78E-5	9,47E-5	-8,72E-3	2,34E-5	0E0	MND	9,17E-7	3,9E-6	5,88E-5	1,04E-6	-9,18E-5						
GWP – LULUC	kg CO₂e	3,67E-4	1,72E-4	7,91E-6	5,47E-4	1,35E-5	0E0	MND	2,79E-7	2,25E-6	4,98E-6	1,56E-7	-9,65E-6						
Ozone depletion pot.	kg CFC ₋₁₁ e	4,94E-8	7,34E-8	6,15E-10	1,23E-7	8,76E-9	0E0	MND	7,12E-10	1,46E-9	1,58E-9	2,17E-10	-6,74E-10						
Acidification potential	mol H⁺e	5,29E-2	6,98E-3	6,36E-5	5,99E-2	1,57E-4	0E0	MND	3,45E-5	2,62E-5	6,37E-5	5E-6	-4,86E-5						
EP-freshwater ²⁾	kg Pe	3,11E-5	2,11E-6	3,96E-7	3,36E-5	3,3E-7	0E0	MND	1,33E-8	5,5E-8	2,15E-7	6,36E-9	-4,77E-7						
EP-marine	kg Ne	5,88E-4	1,77E-3	1,05E-5	2,37E-3	4,66E-5	0E0	MND	1,52E-5	7,77E-6	2,34E-5	1,72E-6	-1,03E-5						
EP-terrestrial	mol Ne	6,63E-3	1,97E-2	1,16E-4	2,64E-2	5,15E-4	0E0	MND	1,67E-4	8,59E-5	2,59E-4	1,9E-5	-1,35E-4						
POCP ("smog") ³⁾	kg NMVOCe	1,95E-3	5,19E-3	6E-5	7,2E-3	1,62E-4	0E0	MND	4,59E-5	2,7E-5	7,19E-5	5,51E-6	-3,41E-5						
ADP-minerals & metals ⁴⁾	kg Sbe	4,34E-5	5,03E-6	2E-7	4,86E-5	9,54E-7	0E0	MND	5,03E-9	1,59E-7	5,89E-8	4,81E-9	-8,21E-7						
ADP-fossil resources	MJ	1,14E1	4,76E0	5,27E-1	1,67E1	5,83E-1	0E0	MND	4,54E-2	9,72E-2	1,31E-1	1,47E-2	-1,07E-1						
Water use ⁵⁾	m³e depr.	3,58E-1	1,28E-2	1,27E-2	3,83E-1	2,07E-3	0E0	MND	8,46E-5	3,45E-4	2,28E-3	6,81E-4	-1,33E-2						

ADDITIONAL (OPTIONAL) ENVIRONMENTAL IMPACT INDICATORS – EN 15804+A2, PEF

Impact category	Unit	A1	A2	А3	A1-A3	A4	A5	B1	B2	В3	B4	B5	В6	В7	C1	C2	С3	C4	D
Particulate matter	Incidence	2,08E-8	1,74E-8	4,86E-10	3,87E-8	2,95E-9	0E0	MND	9,14E-10	4,92E-10	4,87E-9	9,72E-11	-5,68E-10						
Ionizing radiation ⁶⁾	kBq U235e	2,31E-2	2,06E-2	4,62E-4	4,42E-2	2,55E-3	0E0	MND	1,94E-4	4,25E-4	6,78E-4	6,04E-5	-6,78E-4						
Ecotoxicity (freshwater)	CTUe	1,2E1	3,3E0	1,58E-1	1,55E1	4,55E-1	0E0	MND	2,66E-2	7,59E-2	8,92E-2	9,29E-3	-1,3E-1						
Human toxicity, cancer	CTUh	2,35E-10	1,52E-10	6,61E-12	3,94E-10	1,29E-11	0E0	MND	9,53E-13	2,15E-12	3,34E-12	2,2E-13	-6,64E-12						
Human tox. non-cancer	CTUh	1,07E-8	3,27E-9	1,87E-10	1,42E-8	5,22E-10	0E0	MND	2,35E-11	8,71E-11	8,11E-11	6,79E-12	-1,57E-10						
SQP ⁷⁾	-	2,32E0	2,6E0	9,99E-3	4,93E0	6,5E-1	0E0	MND	1,16E-3	1,08E-1	1,57E-1	2,5E-2	-7,38E-2						







USE OF NATURAL RESOURCES

Impact category	Unit	A1	A2	А3	A1-A3	A4	A5	B1	B2	В3	B4	B5	В6	В7	C1	C2	С3	C4	D
Renew. PER as energy ⁸⁾	MJ	1,13E0	4,8E-2	1,07E-1	1,29E0	8,28E-3	0E0	MND	2,45E-4	1,38E-3	6,93E-3	1,19E-4	-9,1E-3						
Renew. PER as material	MJ	0E0	0E0	0E0	0E0	0E0	0E0	MND	0E0	0E0	0E0	0E0	0E0						
Total use of renew. PER	MJ	1,13E0	4,8E-2	1,07E-1	1,29E0	8,28E-3	0E0	MND	2,45E-4	1,38E-3	6,93E-3	1,19E-4	-9,1E-3						
Non-re. PER as energy	MJ	1,16E1	4,76E0	1,93E-1	1,65E1	5,83E-1	0E0	MND	4,54E-2	9,72E-2	1,31E-1	1,47E-2	-1,07E-1						
Non-re. PER as material	MJ	0E0	0E0	3,35E-1	3,35E-1	0E0	0E0	MND	0E0	0E0	0E0	0E0	0E0						
Total use of non-re. PER	MJ	1,16E1	4,76E0	5,27E-1	1,69E1	5,83E-1	0E0	MND	4,54E-2	9,72E-2	1,31E-1	1,47E-2	-1,07E-1						
Secondary materials	kg	8,4E-4	0E0	3,54E-5	8,75E-4	0E0	0E0	MND	0E0	0E0	0E0	0E0	0E0						
Renew. secondary fuels	MJ	0E0	0E0	0E0	0E0	0E0	0E0	MND	0E0	0E0	0E0	0E0	0E0						
Non-ren. secondary fuels	MJ	0E0	0E0	0E0	0E0	0E0	0E0	MND	0E0	0E0	0E0	0E0	0E0						
Use of net fresh water	m³	5,39E-3	6,57E-4	5,58E-5	0.0061	1,11E-4	0E0	MND	4,01E-6	1,84E-5	6,05E-5	1,61E-5	-1,06E-3						


⁸⁾ PER = Primary energy resources.

END OF LIFE – WASTE

Impact category	Unit	A1	A2	А3	A1-A3	A4	A5	B1	B2	В3	B4	B5	В6	В7	C1	C2	С3	C4	D
Hazardous waste	kg	1,81E-2	5,06E-3	4,64E-4	2,36E-2	6,07E-4	0E0	MND	4,88E-5	1,01E-4	0E0	1,37E-5	-5,56E-4						
Non-hazardous waste	kg	5,5E-1	2,31E-1	2,01E-2	8,02E-1	5,04E-2	0E0	MND	5,22E-4	8,41E-3	0E0	1E-1	-2,27E-2						
Radioactive waste	kg	4,04E-5	3,31E-5	3,7E-7	7,38E-5	3,99E-6	0E0	MND	3,18E-7	6,65E-7	0E0	9,74E-8	-4,91E-7						

END OF LIFE – OUTPUT FLOWS

Impact category	Unit	A1	A2	A3	A1-A3	A4	A5	B1	B2	В3	B4	B5	В6	B7	C1	C2	С3	C4	D
Components for re-use	kg	0E0	0E0	0E0	0E0	0E0	0E0	MND	0E0	0E0	0E0	0E0	0E0						
Materials for recycling	kg	0E0	0E0	0E0	0E0	0E0	0E0	MND	0E0	0E0	0E0	0E0	0E0						
Materials for energy rec	kg	0E0	0E0	0E0	0E0	0E0	0E0	MND	0E0	0E0	0E0	0E0	0E0						
Exported energy	MJ	0E0	0E0	0E0	0E0	0E0	0E0	MND	0E0	0E0	0E0	0E0	0E0						

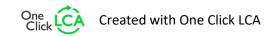






ENVIRONMENTAL IMPACTS – EN 15804+A1, CML / ISO 21930

Impact category	Unit	A1	A2	A3	A1-A3	A4	A5	B1	B2	В3	B4	B5	В6	В7	C1	C2	С3	C4	D
Global Warming Pot.	kg CO₂e	8,28E-1	3,41E-1	1,49E-2	1,18E0	3,79E-2	0E0	MND	3,27E-3	6,32E-3	7,41E-3	5,17E-4	-7,28E-3						
Ozone depletion Pot.	kg CFC-11e	5,17E-8	5,82E-8	5,75E-10	1,1E-7	6,97E-9	0E0	MND	5,63E-10	1,16E-9	1,3E-9	1,72E-10	-6,15E-10						
Acidification	kg SO₂e	2,18E-3	5,39E-3	5,38E-5	7,62E-3	7,79E-5	0E0	MND	4,87E-6	1,3E-5	1,27E-4	2,08E-6	-2,99E-5						
Eutrophication	kg PO ₄ ³e	7,42E-4	6,35E-4	1,59E-5	1,39E-3	1,62E-5	0E0	MND	8,57E-7	2,7E-6	8,94E-6	4,03E-7	-1,61E-5						
POCP ("smog")	kg C₂H₄e	2E-4	1,5E-4	7,24E-6	3,57E-4	5,04E-6	0E0	MND	5,01E-7	8,39E-7	1,39E-6	1,53E-7	-2,44E-6						
ADP-elements	kg Sbe	4,34E-5	5,03E-6	2E-7	4,86E-5	9,54E-7	0E0	MND	5,03E-9	1,59E-7	5,89E-8	4,81E-9	-8,21E-7						
ADP-fossil	MJ	1,14E1	4,76E0	5,27E-1	1,67E1	5,83E-1	0E0	MND	4,54E-2	9,72E-2	1,31E-1	1,47E-2	-1,07E-1						







VERIFICATION STATEMENT

VERIFICATION PROCESS FOR THIS EPD

This EPD has been verified in accordance with ISO 14025 by an independent, third-party verifier by reviewing results, documents and compliancy with reference standard, ISO 14025 and ISO 14040/14044, following the process and checklists of the program operator for:

- This Environmental Product Declaration
- The Life-Cycle Assessment used in this EPD
- The digital background data for this EPD

Why does verification transparency matter? Read more online This EPD has been generated by One Click LCA EPD generator, which has been verified and approved by the EPD Hub.

THIRD-PARTY VERIFICATION STATEMENT

I hereby confirm that, following detailed examination, I have not established any relevant deviations by the studied Environmental Product Declaration (EPD), its LCA and project report, in terms of the data collected and used in the LCA calculations, the way the LCA-based calculations have been carried out, the presentation of environmental data in the EPD, and other additional environmental information, as present with respect to the procedural and methodological requirements in ISO 14025:2010 and reference standard.

I confirm that the company-specific data has been examined as regards plausibility and consistency; the declaration owner is responsible for its factual integrity and legal compliance.

I confirm that I have sufficient knowledge and experience of construction products, this specific product category, the construction industry, relevant standards, and the geographical area of the EPD to carry out this verification.

I confirm my independence in my role as verifier; I have not been involved in the execution of the LCA or in the development of the declaration and have no conflicts of interest regarding this verification.

Elisabet Amat, as an authorized verifier acting for EPD Hub Limited 07.05.2023





